

EUROMAP Press Conference

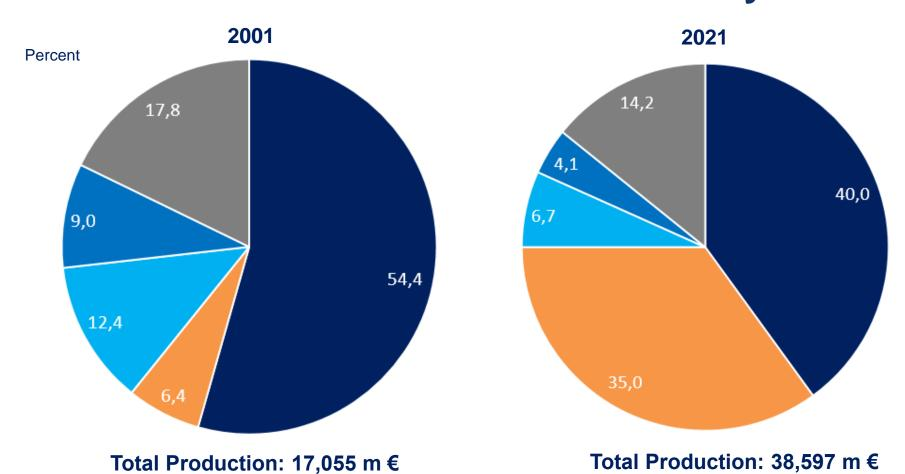
5 October 2022



Global Economic Overview of Plastics and Rubber Machines



Shares on World Production of P&R Machinery

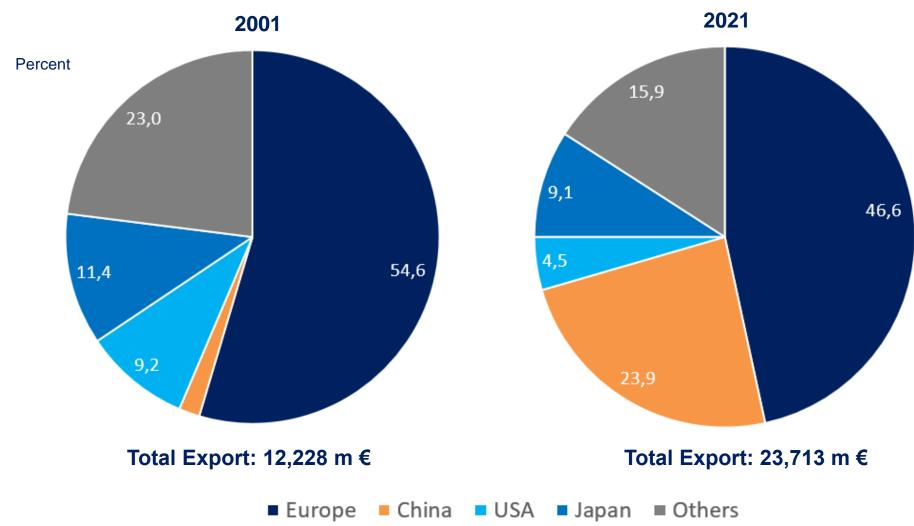


3 | EUROMAP Press Conference 5 Oct 2022

■ Europe ■ China ■ USA ■ Japan ■ Others



Shares on World Export of P&R Machinery

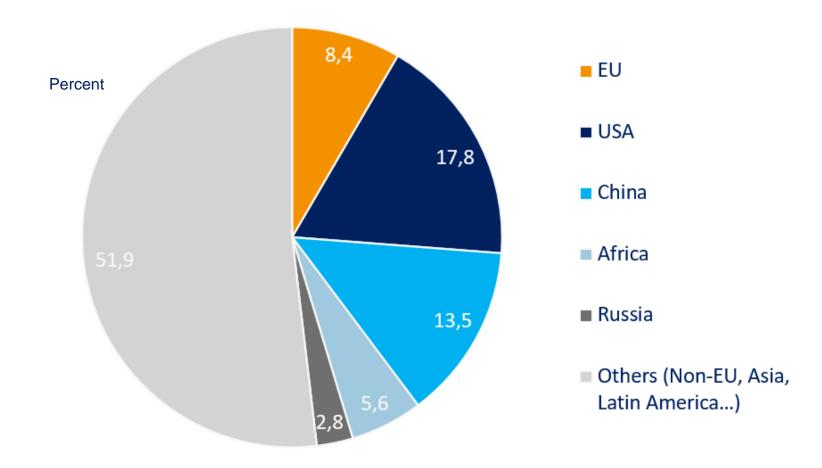


4 | EUROMAP Press Conference 5 Oct 2022 www.euromap.org



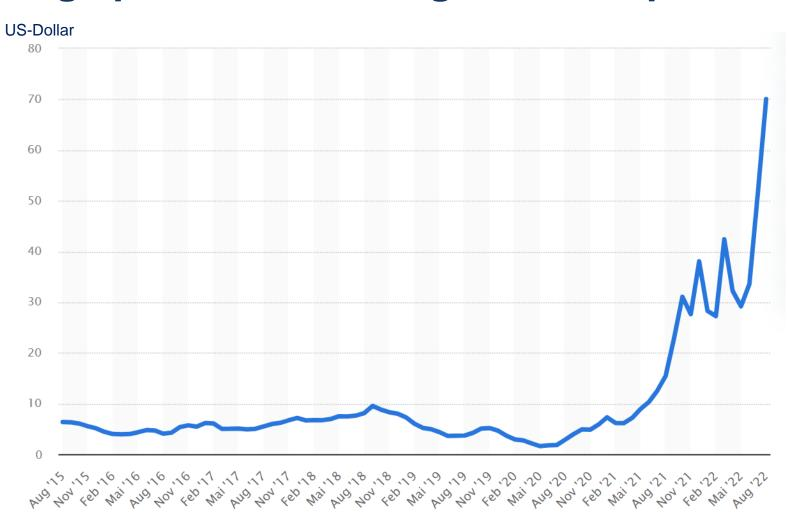
Total exports of P&R Machinery to different regions

excluding intra-European exports (2020)





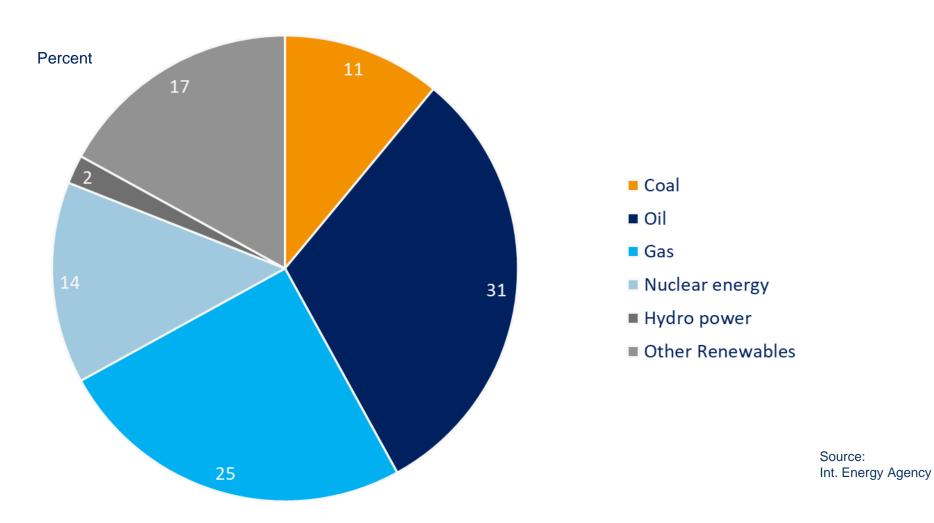
Average price for natural gas in Europe



Source: Statista

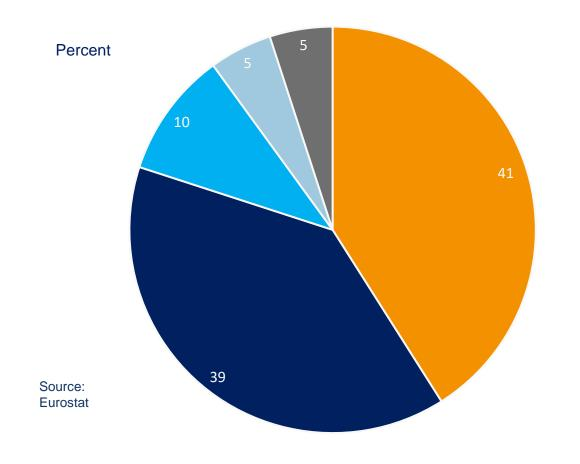



EU energy consumption by energy source (2020)





Natural gas for EU in 2018





Gas storage level in the EU as of 09/2022: 90%

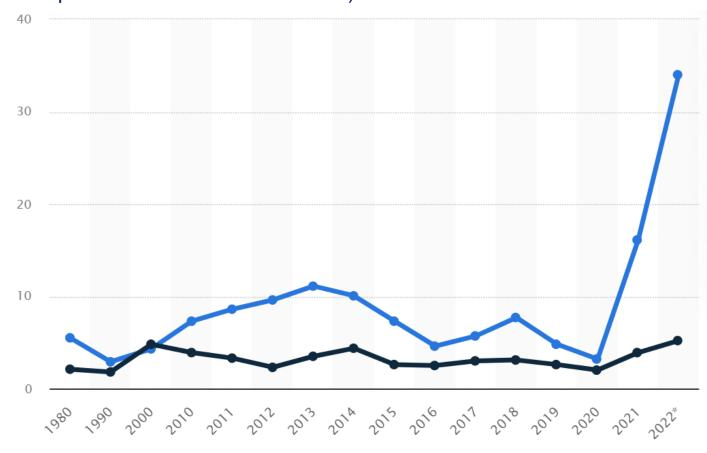
Share of Russian Gas in Europe as of 09/2022: 8%

Source: Entsog



Rising Costs for Energy

Natural gas commodity prices in Europe and the US from 1980 to 2021, with a forecast for 2022 (in US Dollars per million British thermal units)



Source: Statista



Steel prices on the up

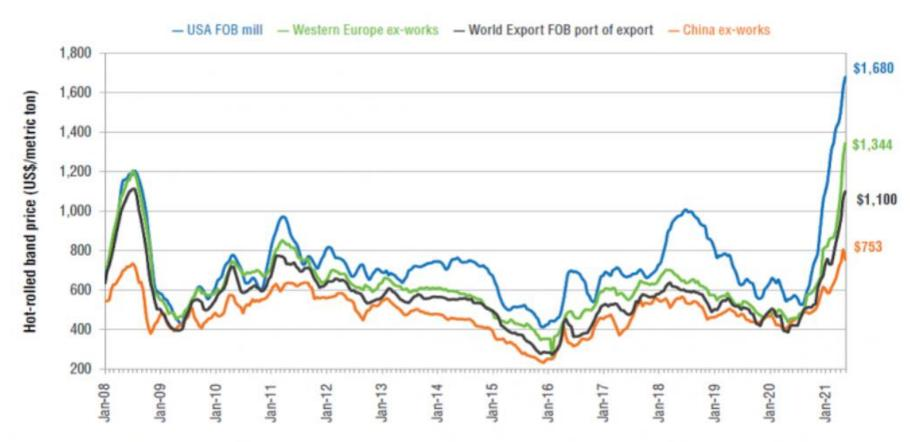


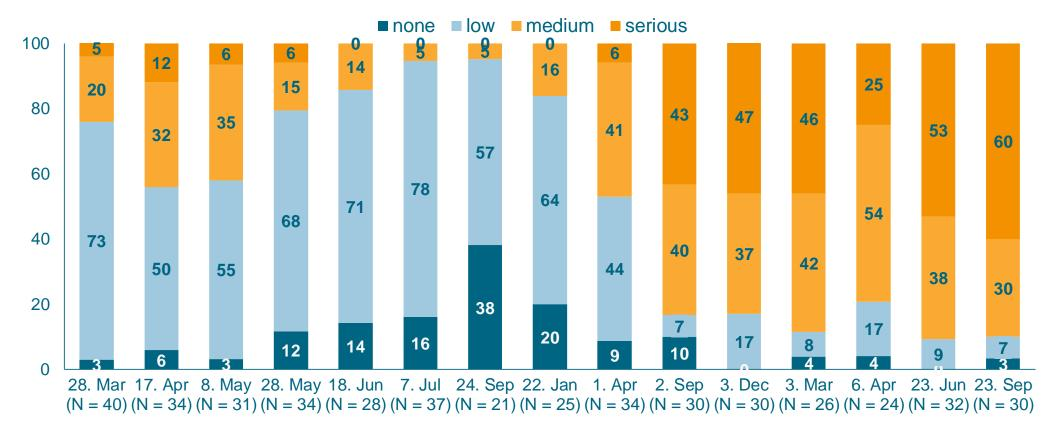
Figure 17: SteelBenchmarkerTM HRB price. Source: World Steel Dynamics.

10 | EUROMAP Press Conference 5 Oct 2022 www.euromap.org



Supply Chain Disruptions

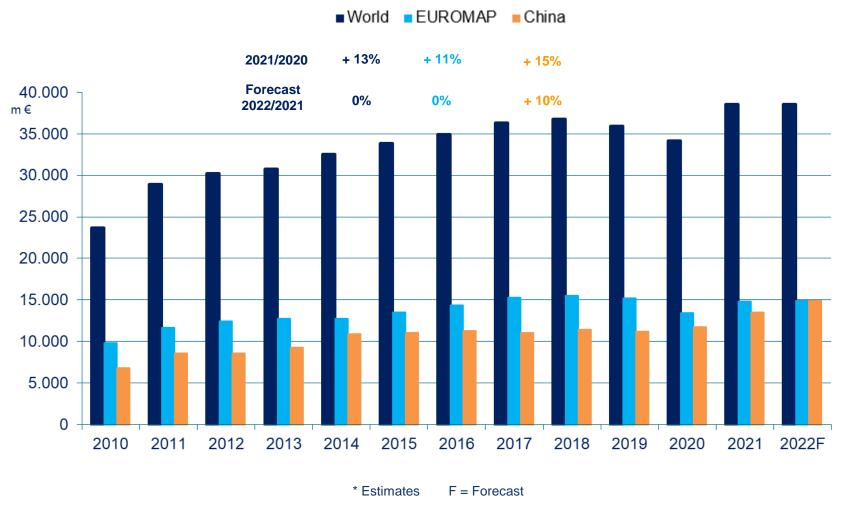
Evaluable answers



Source: VDMA flash surveys, March 2020 to September 2022



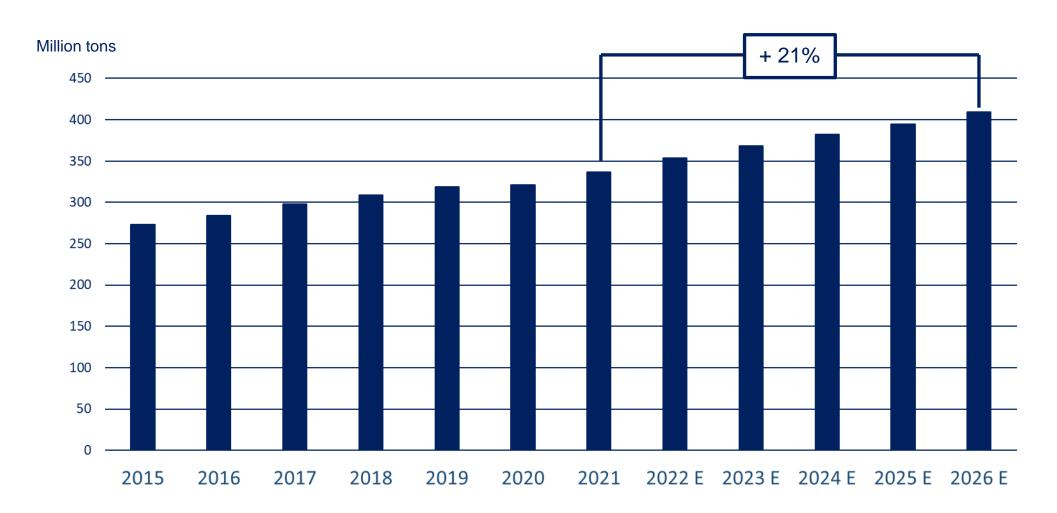
Global Perspective Production* P&R Machinery



www.euromap.org



Worldwide Plastic Consumption



E = Estimation



Driving Topics of K2022

European Plastics and Rubber Machinery





K 2022

- Exhibition Centre fully occupied, net area of more than 178,000 sqm (K 2019: 177,059 sqm).
- Breakdown of the area:
 - Mechanical engineering 118,700 sqm (2/3)
 - Raw materials 42,750 sqm
 - Processors 8,500 sqm
 - Services 7,100 sqm
- 3,026 exhibitors from 60 countries (K 2019: 3,300, 63)
 - China: 307 exhibitors, 9,300 sqm (2019: 369 / 9,339)



Digitalization / World Production Language

Challenges:

- Need for efficient and stable processes (especially when using material with varying properties like recyclates).
- Need for tracking of material and products (driven by customers and regulations).
- Lack of skilled personnel.

Solution: Highly automated process chains with data exchange between machines and components → standardised digital interfaces needed:

- OPC UA as common technology (how to exchange data).
- Companion specifications developed by EUROMAP for multiple machine types (which data to exchange).



OPC UA and EUROMAP specifications live at K

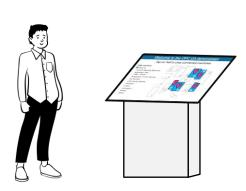
Live data from connected machines visible on


- visitors' smartphone: QR-Codes on connected machines lead to mobile website,
- interactive screen at VDMA Dome.

Participation: approx. 40 companies (partly with multiple machines) from 7 countries.











Circular Economy Forum at K 2022





"The Machine" key process steps of the plastics cycle 40 participating companies providing best practice

Recycling

Material Handling

Processing

Injection Moulding – Extrusion – Blow Moulding – Foaming – Additive Manufacturing





Central info point for circular economy and digitalisation

